

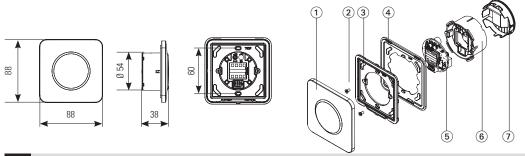
Smart Access

CleanSwitch Basic

Touchless switch

Original instructions

General



- (1) Front cover
- 2 Screw
- Mounting frame
- Sealing
- (5) PCB module
- (6) Sensor housing
- 7 Housing cover

1 Safety instructions

The unit may only be installed and commissioned by trained and qualified personnel.

The unit may only be opened and repaired by the manufacturer.

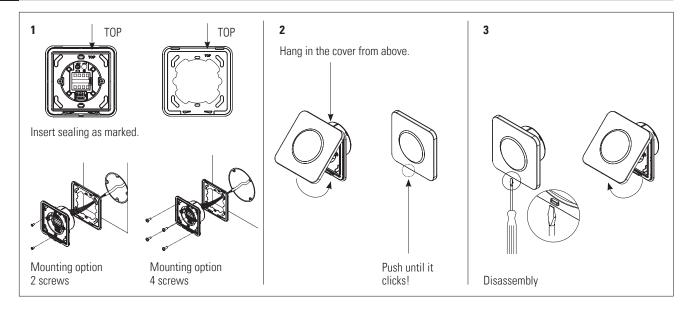
This unit may only be operated from a protective low-voltage with safe electrical isolation.

Alice a consider the potential form of the continuous and the continuo

Always consider the safety functions of your application as a whole, never just in relation to one individual component of the system.

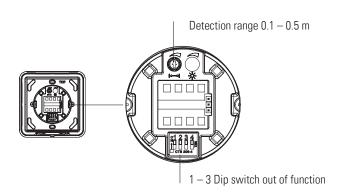
The installer is responsible for carrying out a risk assessment and installing the detector and the system correctly. Avoid touching any electronic components.

2 Assembly



3 Configuration

Factory settings

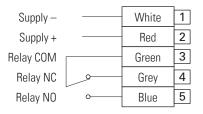


DIP switches

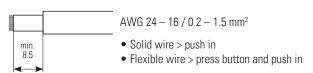
4 ON Toggle Mode 4 OFF Pulse Mode

ON	2	3	=	ON Toggle Mode
ON	2	3	4	OFF Pulse Mode

4 Electrical connections



Stripping length min. 8.5 mm (solid or flexible wire)



5 Technical data

Technology	Microwave Doppler Radar		
Frequency	24.125 GHz		
Detection range	0.1 – 0.5 m		
Detection mode	Pulse mode: sensor detects while hand is moving Toggle mode: first movement on/ second movement off		
Detection speed	Min: 5 Hz or ± 3 cm/s Max: 200 Hz or ± 1.2 m/s		
Supply voltage	12 – 24 VAC ± 10 % (50 – 60 Hz) 12 – 24 VDC + 20 % / – 10 %		
Max. power consumption	< 1 W (with optical feedback)		
Output	Relay with switch-over contact (free of potential) Max. switching voltage/current (DC): 1A up to 30V, 0.5A up to 60V Max. switching voltage/current (AC): 1A up to 60V, 0.5A up to 125V Max. switching power: 30 W (DC) / 60 VA (AC)		
Output hold time	"Relay hold time": 0.3 s		
Storage / operation temperature	- 20 to + 60 °C		
Protection class	IP65 (fixed with 4 screws, smooth surface)		
Dimension (mm)	88 x 88 x 38 mm (L x W x H)		
Weight	55 g		
Materials	ASA / PC		

Note: CleanSwitch Basic is according VAH list resistant to surface disinfectants in hospitals.

6 EU Declaration of Conformity



See attachment

7 WEEE



Devices with this symbol must be treated separately during disposal. This must be done in accordance with the laws of the respective countries for environmentally sound disposal, processing and recycling of electrical and electronic equipment.

8 FCC approval



This device meets the requirements of Part 15 of the FCC regulations and the RSS-210 standard of Industry Canada.

Warning: Changes or modifications made to this device may void the FCC authorisation to operate this device.

9 Contact

BBC Bircher Smart Access, BBC Bircher AG, Wiesengasse 20, CH-8222 Beringen, www.bircher.com Made in China / Designed in Switzerland