# **Planet RO**

# For 1 and double-wing / folding doors made from metal, plastic and wood

### Main features

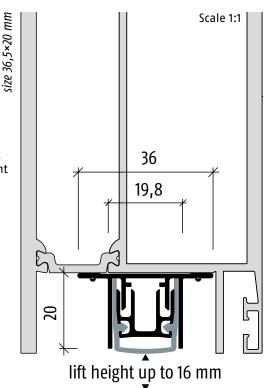
- lift height 16 mm
- unilateral release with parallel drop-down
- does not trail on the floor
- automatic compensation to inclined floors
- even for double-wing doors with flush bolt or driving bar
- acoustic insulation of 50 dB (at 7 mm space to the floor)
- can be shortened to the next shorter length in stock
- high-grade silicone lip, simple lift height adjustment
- warranty 7 years

### **Executions**

- Planet RO RD/50dB, smoke shielding
- Planet R0 FH+RD/50dB. fire-retardant and smoke-shielding
- special executions on request

### Double-wing / folding doors

refer to chapter Flush bolt | Drilling





# Advertising text

#### Planet RO RD/50dB, smoke-shielding

Automatic door drop-down seal Planet R0 RD/50dB, for sound absorption and smoke-shielding doors. release on hinge side with automatic compensation in case of an inclined floor, parallel drop-down. seal lift height up to 16 mm. Silicone lip, fastening on the top. Aluminum profile 19,8/36×20 mm.

# Planet R0 FH+RD/50dB, fire-retardant and smoke-shielding 🚺 🗖 🔍



Automatic door drop-down seal Planet RO FH+RD/50dB, for sound absorption-, smoke-shielding- and fire-retardant doors, release on hinge side with automatic compensation in case of an inclined floor, parallel drop-down, seal lift height up to 16 mm. Self-extinguishing silicone lip, fastening on the top. Aluminum profile 19,8/36×20 mm.

# **Technical specifications**

Profile material: Seal profile: Seal height / lift height: Sound absorption value: Lift height adjustment: Lengths in stock: Special lengths: Release: can be shortened: Eactoning:	aluminum, 19,8/36×20 mm high-grade silicone or high-grade self-extinguishing silicone up to 16 mm up to 50 dB at 7 mm space to the floor, up to 43 dB at 16 mm space on the release knob with an Allen key 3 mm 335, 460, 585, 710, 835, 960, 1085, 1210, 1335, 1460, 1585 mm on request up to 6000 mm unilaterally on hinge side up to 125 mm from the bottom with screws available with the sustemer.
Fastening:	from the bottom with screws available with the customer
Test approvals:	on request



For 1 and double-wing / folding doors made from metal, plastic and wood

# **Order specifications**

• Planet R0 RD/50dB, incl. stopping plate, type 1 Part number 56 xxx\*

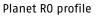
 Planet R0 FH+RD/50dB, incl. stopping plate, type 1 Part number 57 xxx\*

\*xxx = refer to price list for profile length

### **Accessories / options**

- Planet stoppping plate, type 1, stainless Part number 900 014
- cut the Planet to fix dimension Part number 900 200
- Drill hole 5×13 mm, including plastic guide Part number 900 190
- Drill hole Ø 10,8 mm Part number 900 280
- Planet BM floor recess plates refer to chapter Flush bolt I BM







Planet R0 with release knob



Planet stopping plate, type 1, stainless




**Option:** Planet R0 bevel lip for wavy floors



**Option:** Planet R0 with Drill hole 5×13 mm



Option: Planet R0 with Drill hole Ø 10,8 mm



Planet KR Flush bolt incl. strike plate, refer to chapter Flush bolt | Drill hole. Option: floor recess plate 5×13 mm, narrow